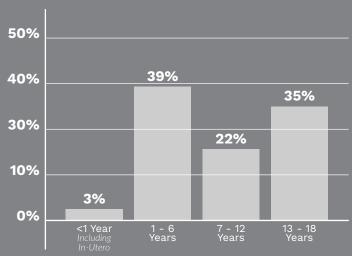
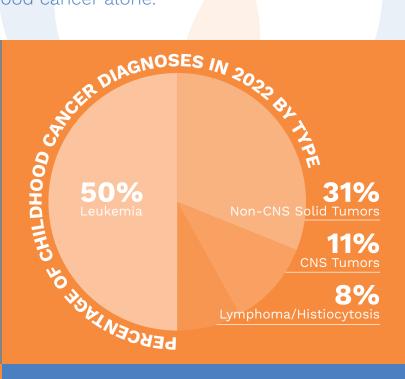


2022 ANNUAL REPORT

Providing emotional, educational, and practical support; because no family should face childhood cancer alone.

CANDLELIGHTERS DEMOGRAPHICS





\$1,664,430

\$120 Average General Donation

\$1,338,554

Program Spending

53% Emotional Support Costs

27% Practical Support Costs

17% Educational Support Costs

3% Administrative Costs

78%

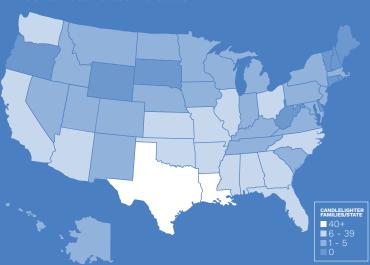
2022 EFFICIENCY RATING

\$0.78 of Every Dollar Raised Spent on Family Programs

The Better Business Bureau requires at least 65% of non-profit expenses to be spent on programs.

4.636 FAMILIES ACROSS THE NATION

+36 Families Across the Globe





12919 Southwest Fwy Suite 100 Stafford, TX 77477



A childhood cancer diagnosis is devastating to families.

Treatment requires months, and usually years of therapy, with many children who relapse facing five or more years of treatment. Even with insurance coverage, unexpected non-medical expenses add additional stress and hardship to the family budget. This is why Candlelighters focuses on emotional, educational, AND practical needs of children with cancer and their families.





15,142
Personal Calls Made



8,436Hours of Emotional Support Provided



Family Members
Adopted for the Holidays
\$225,963 Value



Sporting Event Tickets Given \$74,235 Value



1,036
Support Group Attendees



220

Camp CLIFF Campers \$70,651 Value

1,896 Snacks Provided to Healthcare Providers \$13,956 Value 257 Mother's & Father's Day Gifts Given to Candlelighters Parents \$12,274 Value 150 Back to School Blessings \$7,791 Value





Days of Hospital Parking Provided \$119,000 Value



4,672Childhood Cancer Families Served



Gas Gift Cards Distributed \$32,000 Value



Family Meals Provided \$40.240 Value



699

Family Event Attendees \$48,357 Value



68

Children Remembered \$14,912 Value

130 Charging Cords Provided to In-Patient Families \$1,571 Value

59 Graduating Seniors Celebrated \$4,671 Value

19 Bell Ringing Celebrations \$1,603 Value